Australian Government

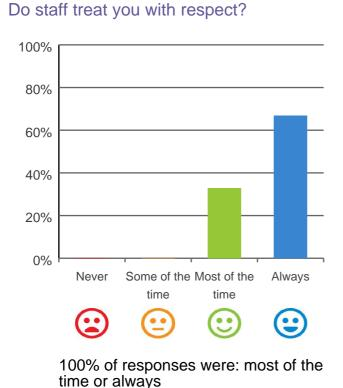


RACS ID: Audit Date: 0515 16 Jul 2019 to 19 Jul 2019

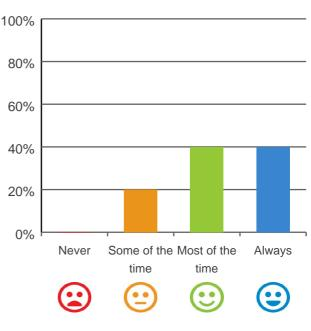
An audit team from the Aged Care Quality and Safety Commission (Commission) visited the aged care service for re-accreditation purposes and spoke to at least 10 per cent of the people who live there. Those we interviewed for this report were randomly selected*. The results are presented in this report which will help you understand the experience of consumers living at the service. It should be read alongside the audit report on the service available at the Commission's Report Search page at http://www.agedcarequality.gov.au/reports.For more general information on aged care, visit www.myagedcare.gov.au.

* Number of consumers interviewed: 14
Number of representatives interviewed: 1

What is your experience at the home?



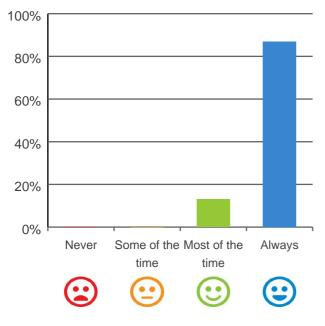
Do you like the food here?



80% of responses were: most of the time or always

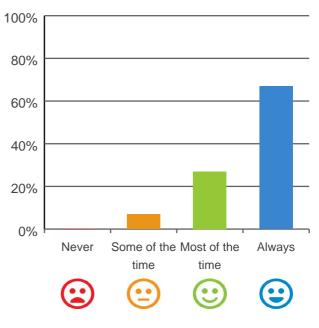
This document is designed for online viewing. Printed copies, although permitted, are deemed Uncontrolled from 16:53 hours on 19/07/2019





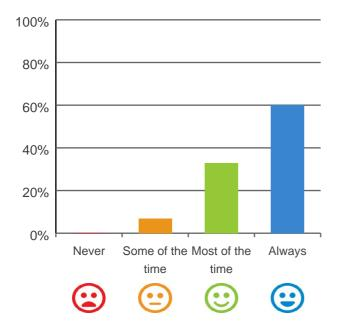
100% of responses were: most of the time or always

Is this place well run?



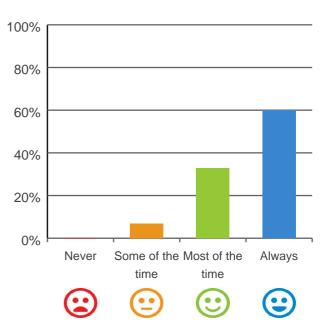
93% of responses were: most of the time or always

Do you get the care you need?



93% of responses were: most of the time or always

Do staff know what they are doing?

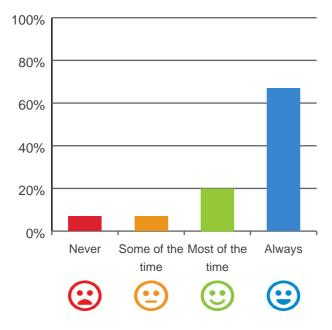


93% of responses were: most of the time or always

Service name: BaptistCare Warabrook Centre RACS ID: 0515

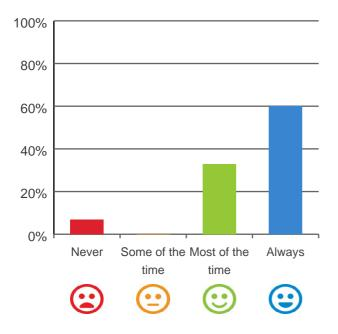
This document is designed for online viewing. Printed copies, although permitted, are deemed Uncontrolled from 16:53 hours on 19/07/2019

Are you encouraged to do as much as possible for yourself?



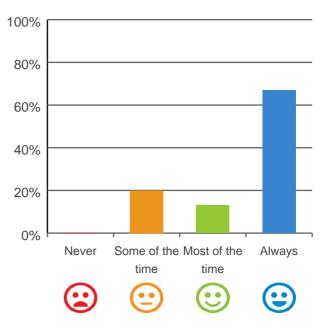
87% of responses were: most of the time or always

Do staff follow up when you raise things with them?



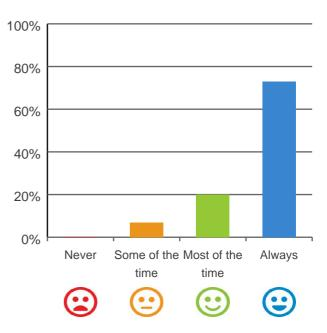
93% of responses were: most of the time or always

Do staff explain things to you?



80% of responses were: most of the time or always

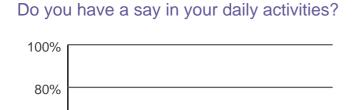
Are staff kind and caring?



93% of responses were: most of the time or always

This document is designed for online viewing. Printed copies, although permitted, are deemed Uncontrolled from 16:53 hours on 19/07/2019





Some of the Most of the

73% of responses were: most of the

time

. .

time

. .

Always

60%

40%

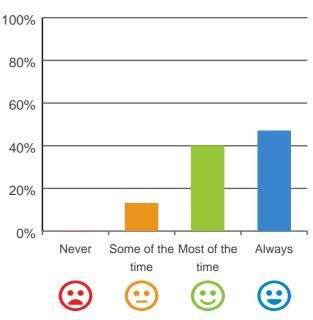
20%

0%

Never

time or always

Do you feel at home here?



87% of responses were: most of the time or always