## Consumers' Experience of the Quality of Care and Services:

## Aged Care Services Bethesda Aged Care Plus Centre

RACS ID: 5144

Audit Date: 20 Aug 2019 to 22 Aug 2019

An audit team from the Aged Care Quality and Safety Commission (Commission) visited the aged care service for re-accreditation purposes and spoke to at least 10 per cent of the people who live there. Those we interviewed for this report were randomly selected\*. The results are presented in this report which will help you understand the experience of consumers living at the service. It should be read alongside the audit report on the service available at the Commission's Report Search page at http://www.agedcarequality.gov.au/reports.For more general information on aged care, visit www.myagedcare.gov.au.

\* Number of consumers interviewed: 13Number of representatives interviewed: 1

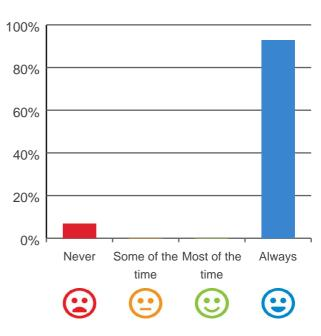
## What is your experience at the service?

## Do you like the food here?

## 

100% of responses were: most of the time or always

### Do you feel safe here?



93% of responses were: most of the time or always

Service name: Bethesda Aged Care Plus Centre

Dates of audit: 20 Aug 2019 to 22 Aug 2019

RACS ID: 5144

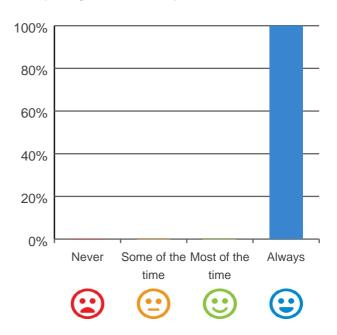
RPT-ACC-0095 v19.0

### Is this place well run?

## 80% 60% 40% 20% Never Some of the Most of the Always time time Calculate time

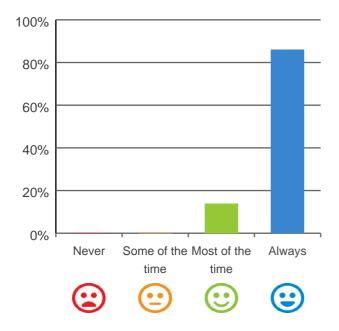
93% of responses were: most of the time or always

## Do you get the care you need?



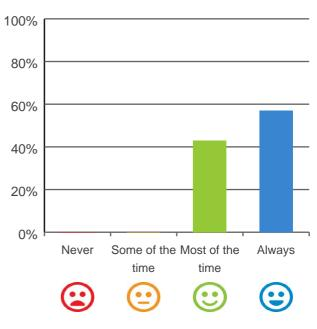
100% of responses were: most of the time or always

## Do staff know what they are doing?



100% of responses were: most of the time or always

## Are you encouraged to do as much as possible for yourself?



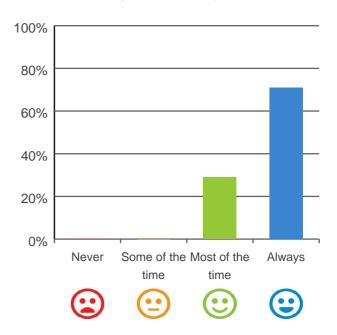
100% of responses were: most of the time or always

### Do staff explain things to you?

# 80% 60% 40% 20% Never Some of the Most of the Always time time Column 100%

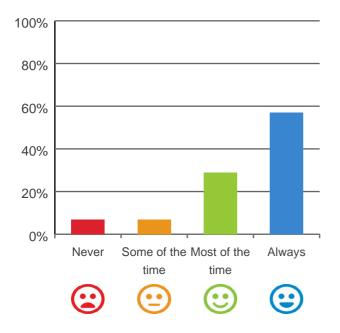
100% of responses were: most of the time or always

## Do staff treat you with respect?



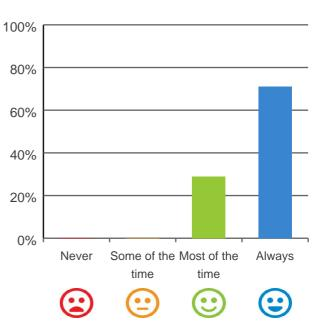
100% of responses were: most of the time or always

## Do staff follow up when you raise things with them?



86% of responses were: most of the time or always

## Are staff kind and caring?



100% of responses were: most of the time or always

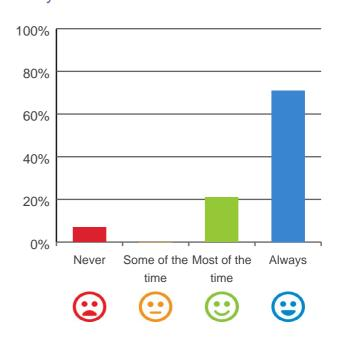
Dates of audit: 20 Aug 2019 to 22 Aug 2019

## Do you have a say in your daily activities?

## 100% 80% 60% 40% 20% Never Some of the Most of the Always time time

93% of responses were: most of the time or always

## Do you feel at home here?



93% of responses were: most of the time or always

Dates of audit: 20 Aug 2019 to 22 Aug 2019