Australian Government

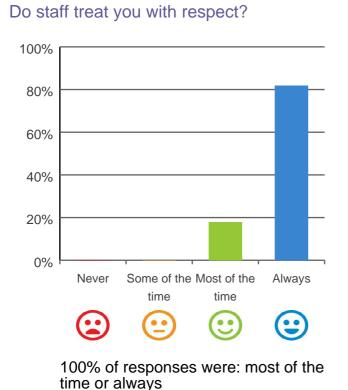
Additional Government Aged Care Quality and Safety Commission Consumers' Experience of the Quality of Care and Services: Aged Care Services Emmy Monash Aged Care

RACS ID: Audit Date: 3037 17 Jul 2019 to 19 Jul 2019

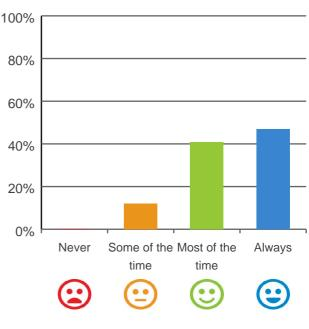
An audit team from the Aged Care Quality and Safety Commission (Commission) visited the aged care service for re-accreditation purposes and spoke to at least 10 per cent of the people who live there. Those we interviewed for this report were randomly selected*. The results are presented in this report which will help you understand the experience of consumers living at the service. It should be read alongside the audit report on the service available at the Commission's Report Search page at http://www.agedcarequality.gov.au/reports.For more general information on aged care, visit www.myagedcare.gov.au.

* Number of consumers interviewed: 16
Number of representatives interviewed: 1

What is your experience at the home?

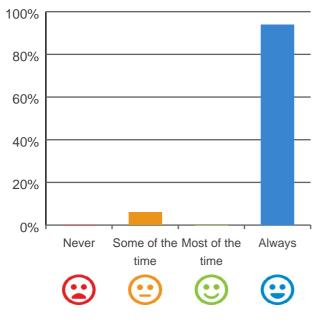


Do you like the food here?



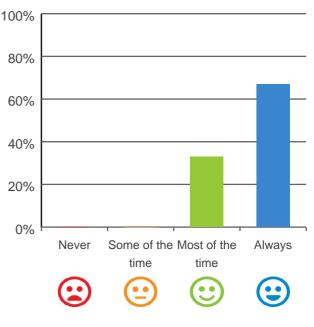
88% of responses were: most of the time or always





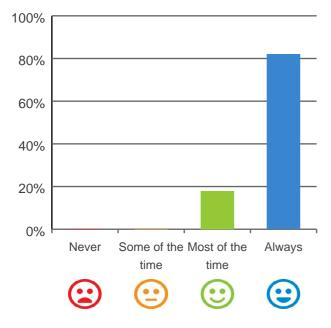
94% of responses were: most of the time or always

Is this place well run?



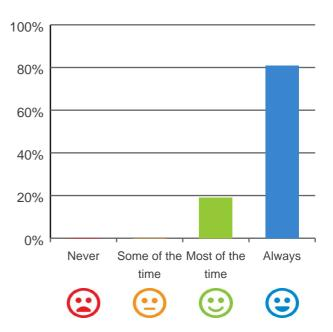
100% of responses were: most of the time or always

Do you get the care you need?



100% of responses were: most of the time or always

Do staff know what they are doing?

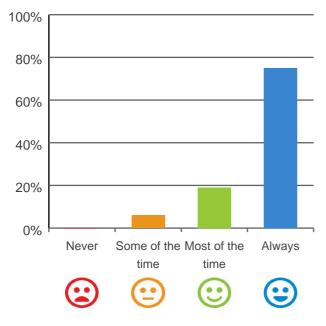


100% of responses were: most of the time or always

Service name: Emmy Monash Aged Care RACS ID: 3037 Dates of audit: 17 Jul 2019 to 19 Jul 2019 RPT-ACC-0095 v19.0

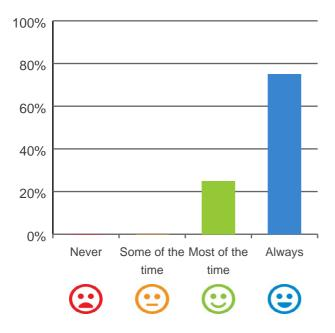
This document is designed for online viewing. Printed copies, although permitted, are deemed Uncontrolled from 09:53 hours on 19/07/2019

Are you encouraged to do as much as possible for yourself?



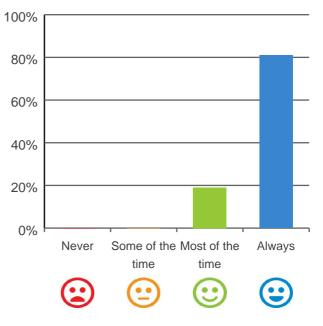
94% of responses were: most of the time or always

Do staff follow up when you raise things with them?



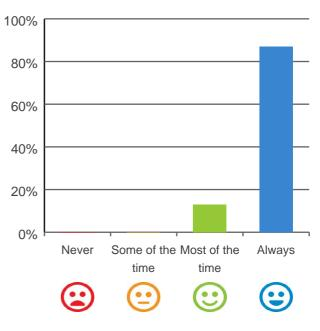
100% of responses were: most of the time or always

Do staff explain things to you?



100% of responses were: most of the time or always

Are staff kind and caring?



100% of responses were: most of the time or always

This document is designed for online viewing. Printed copies, although permitted, are deemed Uncontrolled from 09:53 hours on 19/07/2019

Do you have a say in your daily activities?

100%

80%

60%



93% of responses were: most of the time or always

80% 60% 40% 20% 0% Some of the Most of the Never Always time time • • . .

> 88% of responses were: most of the time or always

