Australian Government Aged Care Quality and Safety Commission Consumers' Experience of the Quality of Care and Services: Aged Care Services Greenview

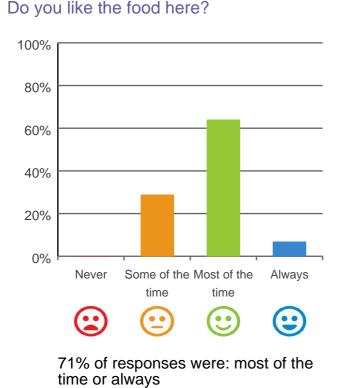
RACS ID: Audit Date:

3982 13 Aug 2019 to 14 Aug 2019

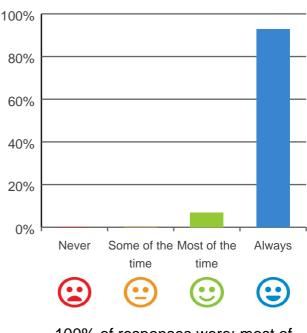
An audit team from the Aged Care Quality and Safety Commission (Commission) visited the aged care service for re-accreditation purposes and spoke to at least 10 per cent of the people who live there. Those we interviewed for this report were randomly selected*. The results are presented in this report which will help you understand the experience of consumers living at the service. It should be read alongside the audit report on the service available at the Commission's Report Search page at http://www.agedcarequality.gov.au/reports.For more general information on aged care, visit www.myagedcare.gov.au.

* Number of consumers interviewed: 13
Number of representatives interviewed: 1

What is your experience at the service?



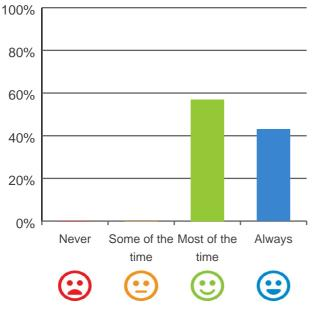
Do you feel safe here?



100% of responses were: most of the time or always

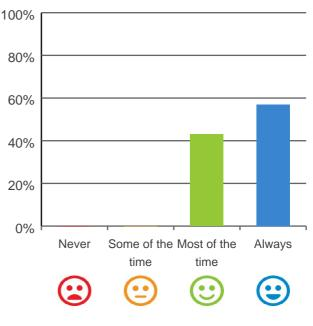
Service name: Greenview RACS ID: 3982

Is this place well run?



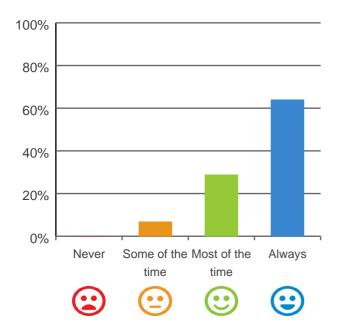
100% of responses were: most of the time or always

Do you get the care you need?



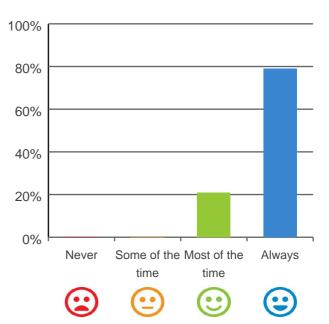
100% of responses were: most of the time or always

Do staff know what they are doing?



93% of responses were: most of the time or always

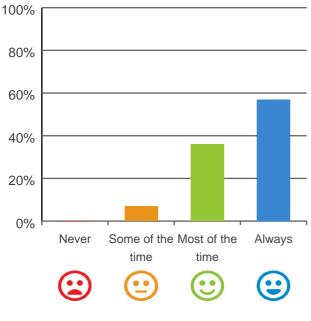
Are you encouraged to do as much as possible for yourself?



100% of responses were: most of the time or always

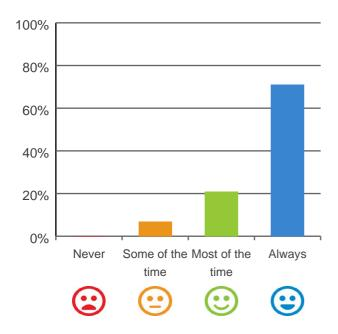
This document is designed for online viewing. Printed copies, although permitted, are deemed Uncontrolled from 14:14 hours on 04/10/2019

Do staff explain things to you?



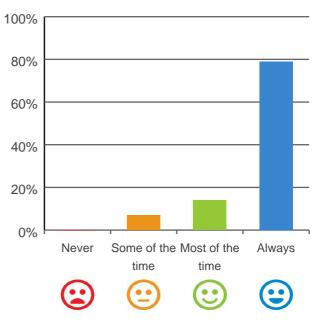
93% of responses were: most of the time or always

Do staff follow up when you raise things with them?



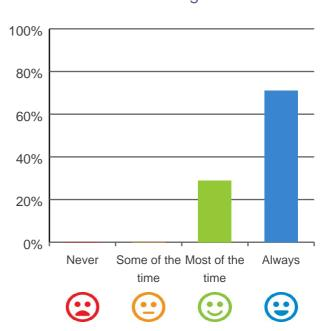
93% of responses were: most of the time or always

Do staff treat you with respect?



93% of responses were: most of the time or always

Are staff kind and caring?



100% of responses were: most of the time or always

This document is designed for online viewing. Printed copies, although permitted, are deemed Uncontrolled from 14:14 hours on 04/10/2019

Do you have a say in your daily activities?

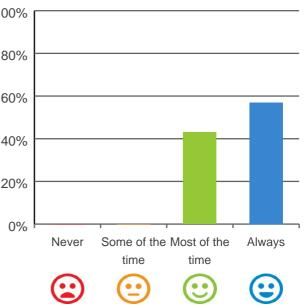
100%

80%

60%



100% of responses were: most of the time or always



100% of responses were: most of the time or always

