Australian Government

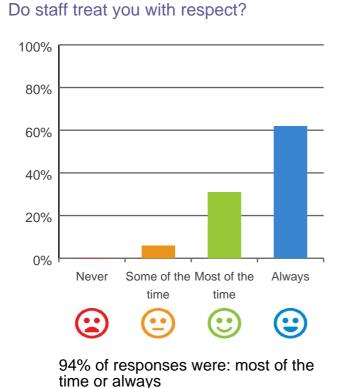
# Aged Care Quality and Safety Commission Consumers' Experience of the Quality of Care and Services: Aged Care Services Heritage Care Botany

RACS ID: Audit Date: 0519 23 Jul 2019 to 26 Jul 2019

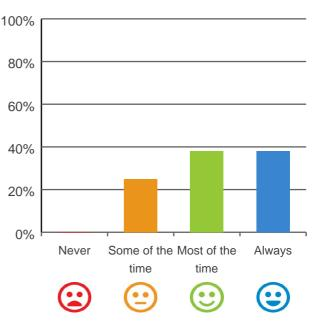
An audit team from the Aged Care Quality and Safety Commission (Commission) visited the aged care service for re-accreditation purposes and spoke to at least 10 per cent of the people who live there. Those we interviewed for this report were randomly selected\*. The results are presented in this report which will help you understand the experience of consumers living at the service. It should be read alongside the audit report on the service available at the Commission's Report Search page at http://www.agedcarequality.gov.au/reports.For more general information on aged care, visit www.myagedcare.gov.au.

\* Number of consumers interviewed: 12
Number of representatives interviewed: 4

### What is your experience at the home?



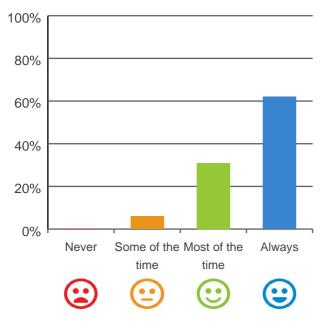
Do you like the food here?



75% of responses were: most of the time or always

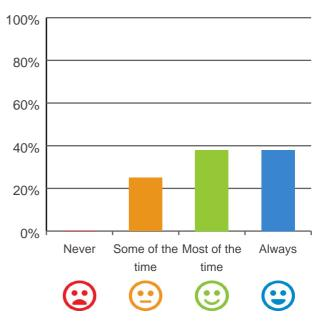
Service name: Heritage Care Botany RACS ID: 0519

### Do you feel safe here?



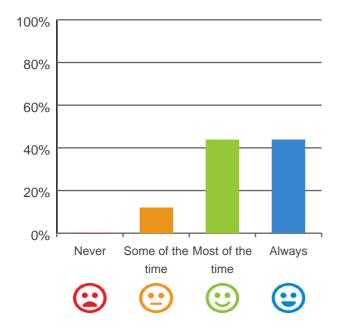
94% of responses were: most of the time or always

### Is this place well run?



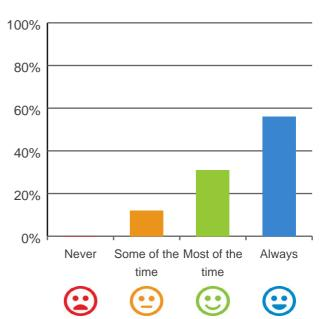
75% of responses were: most of the time or always

### Do you get the care you need?



88% of responses were: most of the time or always

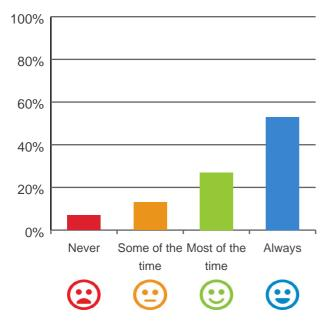
### Do staff know what they are doing?



87% of responses were: most of the time or always

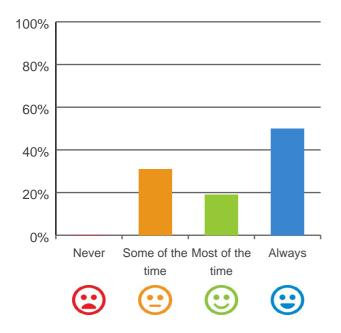
This document is designed for online viewing. Printed copies, although permitted, are deemed Uncontrolled from 16:07 hours on 08/08/2019

### Are you encouraged to do as much as possible for yourself?



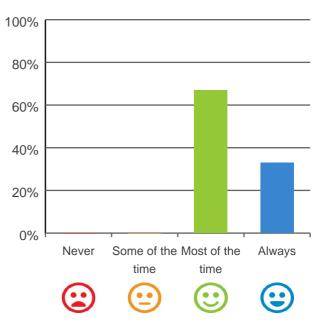
80% of responses were: most of the time or always

## Do staff follow up when you raise things with them?



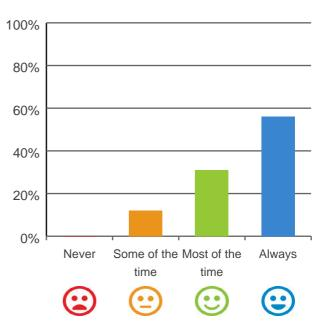
69% of responses were: most of the time or always

### Do staff explain things to you?



100% of responses were: most of the time or always

#### Are staff kind and caring?



87% of responses were: most of the time or always

This document is designed for online viewing. Printed copies, although permitted, are deemed Uncontrolled from 16:07 hours on 08/08/2019



### Do you have a say in your daily activities?

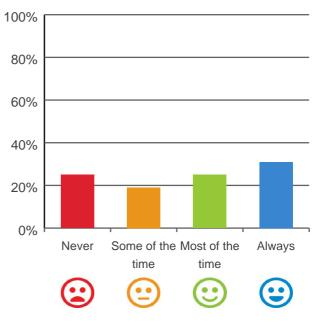
100%

80%

60%



67% of responses were: most of the time or always



56% of responses were: most of the time or always

### Do you feel at home here?