Consumers' Experience of the Quality of Care and Services:

Aged Care Services Jeremiah Donovan House

RACS ID: 7216

Audit Date: 29 Oct 2019 to 31 Oct 2019

An audit team from the Aged Care Quality and Safety Commission (Commission) visited the aged care service for re-accreditation purposes and spoke to at least 10 per cent of the people who live there. Those we interviewed for this report were randomly selected*. The results are presented in this report which will help you understand the experience of consumers living at the service. It should be read alongside the audit report on the service available at the Commission's Report Search page at http://www.agedcarequality.gov.au/reports.For more general information on aged care, visit www.myagedcare.gov.au.

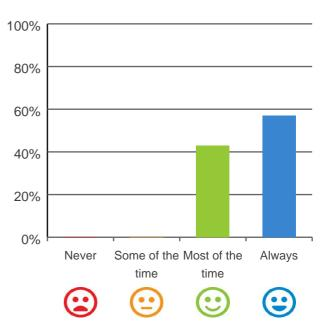
* Number of consumers interviewed: 10Number of representatives interviewed: 4

What is your experience at the service?

Do you like the food here?

93% of responses were: most of the time or always

Do you feel safe here?



100% of responses were: most of the time or always

Dates of audit: 29 Oct 2019 to 31 Oct 2019

Service name: Jeremiah Donovan House

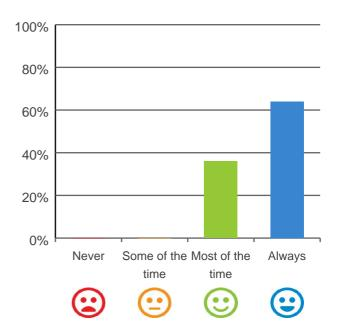
RACS ID: 7216 RPT-ACC-0095 v19.0

Is this place well run?

80% 60% 40% 20% Never Some of the Most of the Always time time \time \time

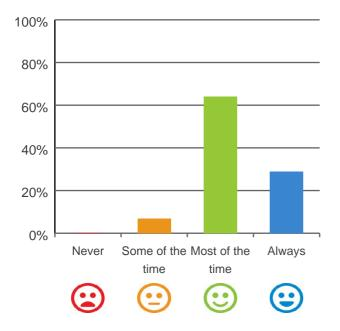
93% of responses were: most of the time or always

Do you get the care you need?



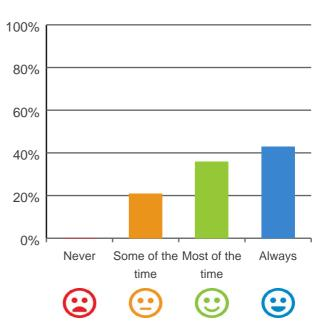
100% of responses were: most of the time or always

Do staff know what they are doing?



93% of responses were: most of the time or always

Are you encouraged to do as much as possible for yourself?

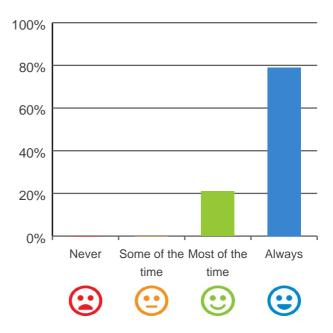


79% of responses were: most of the time or always

Do staff explain things to you?

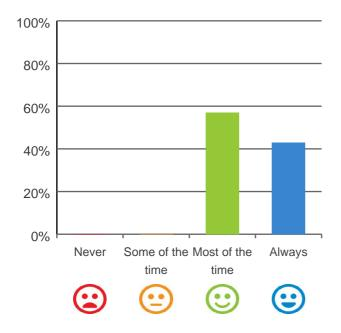
100% of responses were: most of the time or always

Do staff treat you with respect?



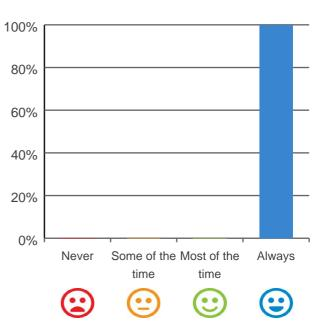
100% of responses were: most of the time or always

Do staff follow up when you raise things with them?



100% of responses were: most of the time or always

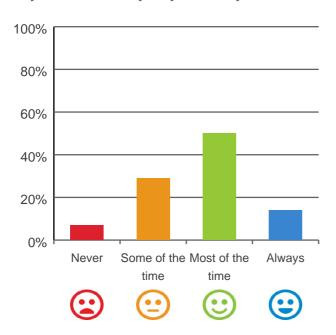
Are staff kind and caring?



100% of responses were: most of the time or always

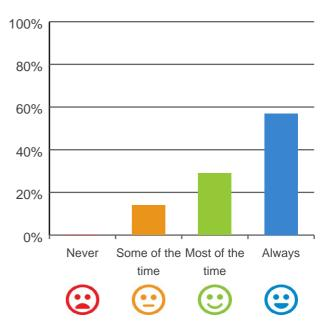
Dates of audit: 29 Oct 2019 to 31 Oct 2019

Do you have a say in your daily activities?



64% of responses were: most of the time or always

Do you feel at home here?



86% of responses were: most of the time or always

Dates of audit: 29 Oct 2019 to 31 Oct 2019