# Consumers' Experience of the Quality of Care and Services:

# Aged Care Services Opal Bairnsdale

RACS ID: 4522

Audit Date: 23 Jul 2019 to 25 Jul 2019

An audit team from the Aged Care Quality and Safety Commission (Commission) visited the aged care service for re-accreditation purposes and spoke to at least 10 per cent of the people who live there. Those we interviewed for this report were randomly selected\*. The results are presented in this report which will help you understand the experience of consumers living at the service. It should be read alongside the audit report on the service available at the Commission's Report Search page at http://www.agedcarequality.gov.au/reports.For more general information on aged care, visit www.myagedcare.gov.au.

\* Number of consumers interviewed: 12Number of representatives interviewed: 3

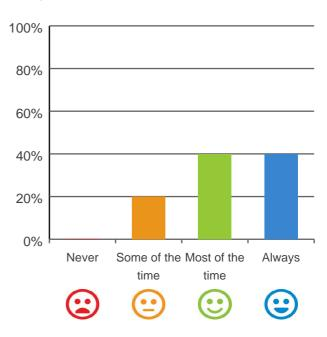
### What is your experience at the home?

### Do staff treat you with respect?

## 

100% of responses were: most of the time or always

### Do you like the food here?



80% of responses were: most of the time or always

Service name: Opal Bairnsdale

Dates of audit: 23 Jul 2019 to 25 Jul 2019

RACS ID: 4522

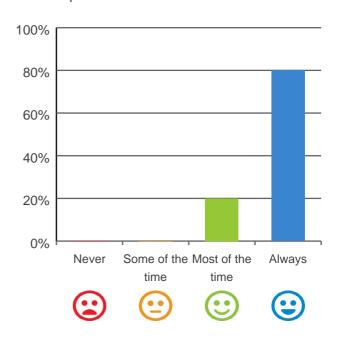
RPT-ACC-0095 v19.0

### Do you feel safe here?

# 80% 60% 40% 20% Never Some of the Most of the Always time time Calculate time

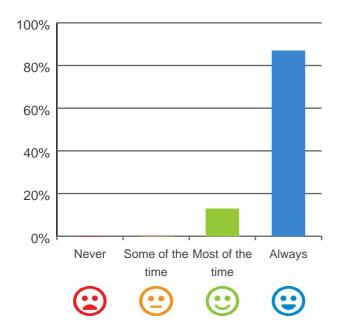
100% of responses were: most of the time or always

### Is this place well run?



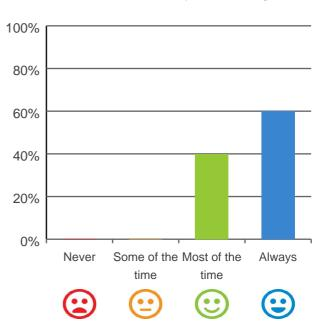
100% of responses were: most of the time or always

### Do you get the care you need?



100% of responses were: most of the time or always

### Do staff know what they are doing?



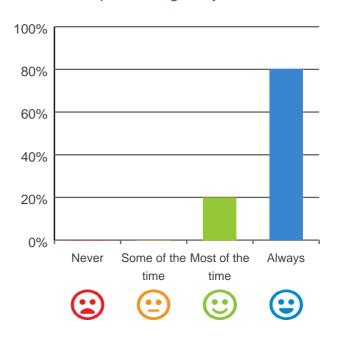
100% of responses were: most of the time or always

# Are you encouraged to do as much as possible for yourself?

# 

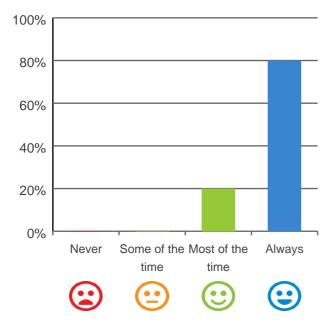
100% of responses were: most of the time or always

### Do staff explain things to you?



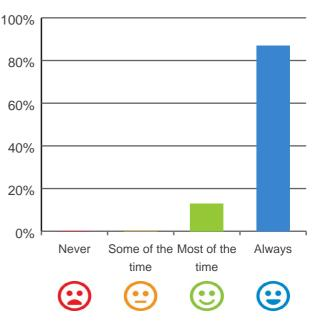
100% of responses were: most of the time or always

# Do staff follow up when you raise things with them?



100% of responses were: most of the time or always

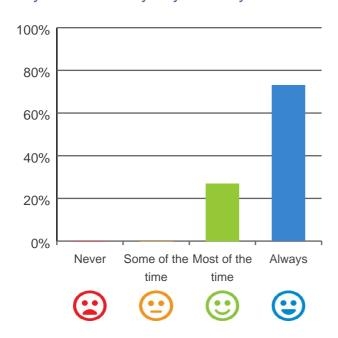
### Are staff kind and caring?



100% of responses were: most of the time or always

### Do you have a say in your daily activities?

### Do you feel at home here?



80%
60%
40%
20%
Never Some of the Most of the Always time time

Calculate time

100% of responses were: most of the time or always

100% of responses were: most of the time or always